

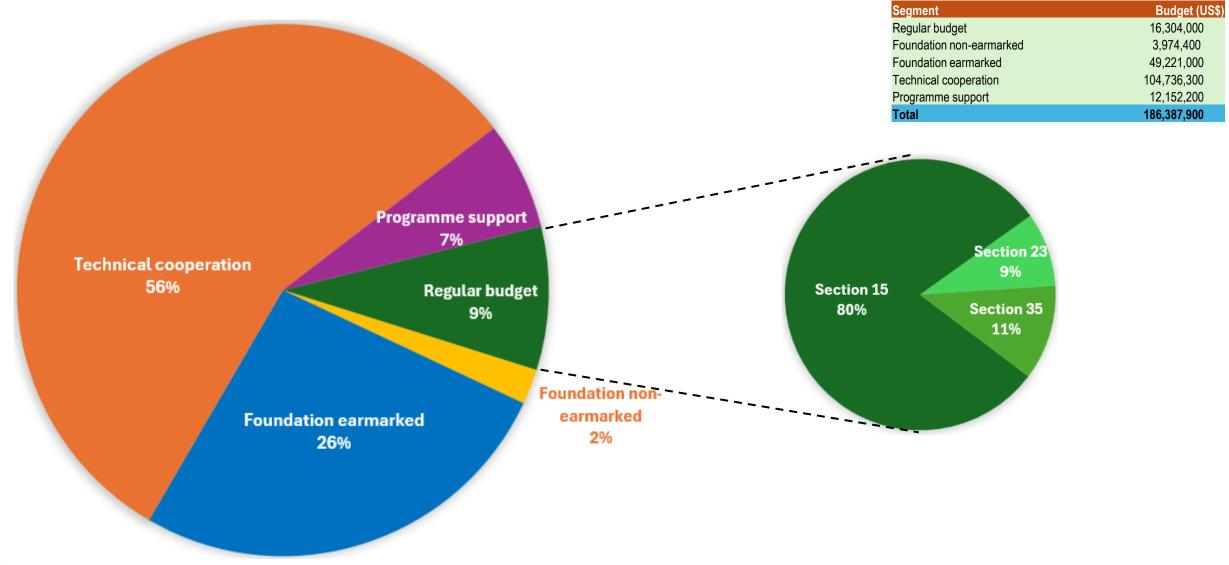
### **Financial status**



Ad hoc working group on programmatic, budgetary and administrative matters 10 February 2025

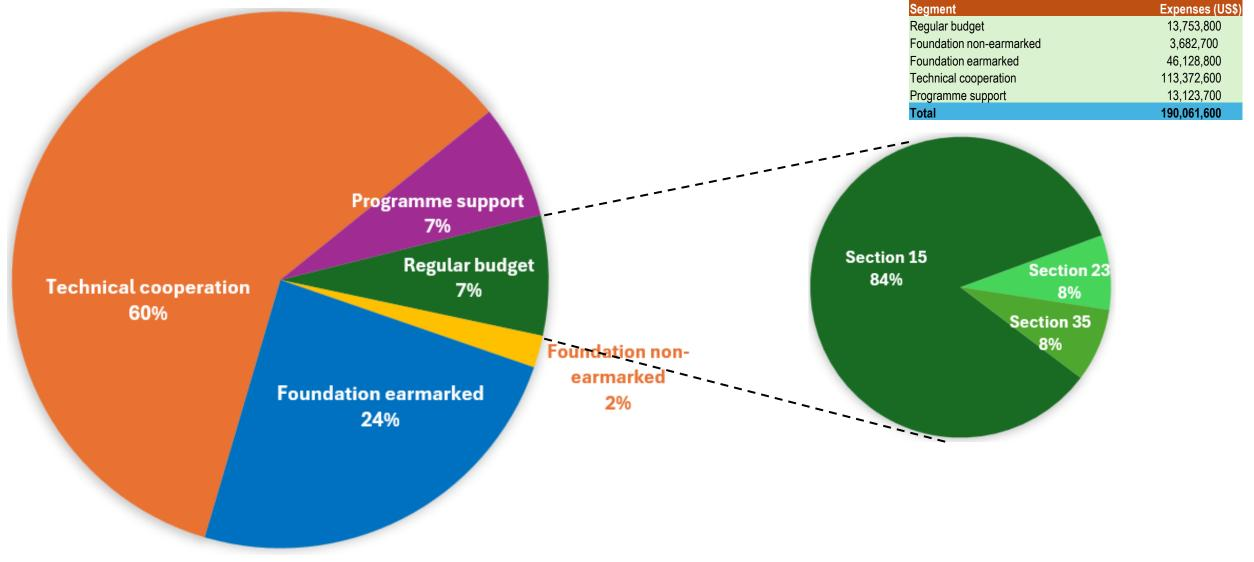


#### **Budget mix in 2024**





#### **Interim Expense mix in 2024**





# **2024 Foundation budget – Interim financial performance**

Category	Budgeted	Expenditure	%
Post	3.0	2.4	80.0%
Non-Post	1.0	1.3	130.0%
Total	4.0	3.7	92.5%

Category	Amount
Revenue	4.7
Expenditure*	3.7
Surplus	1.0
Loan repayment	0.5
Estimated net surplus	0.5

- Interim position while preparation of IPSAS compliant financial statements is underway.
- All amounts in millions of USD



#### **Recosted 2025 Foundation budget**

Category	Original Estimate	<b>Recosted Estimate</b>	Difference	%
Post	3.0	3.7	0.7	23.3
Non-Post	1.0	1.0	-	
Total	4.0	4.7	0.7	17.5

As presented previously on 23 September 2024 with minor edits
All amounts in millions of USD
Coincidentally, 2025 recosted budget matches interim reported revenue for 2024



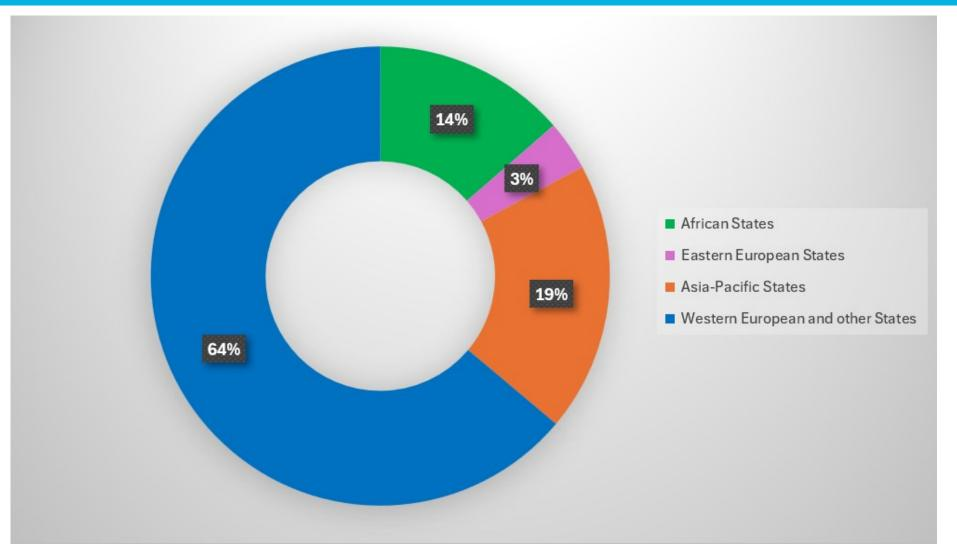
#### **Contributions by region**

# (All amounts in millions of USD)

Regional grouping	Countries	Contributions
African States	9	647,100
Latin American and Caribbean States		-
Eastern European States	3	166,200
Asia-Pacific States	10	903,700
Western European and other States	4	3,034,400
Grand Total	26	4,751,400



# **Contributions by region in 2024**



- The report is as of 06 February 2025.

- In this chart, Western European and other States includes the United States of America, who is not a member of any regional group.



# **Financial status**



Ad hoc working group on programmatic, budgetary and administrative matters 10 February 2025